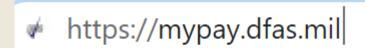
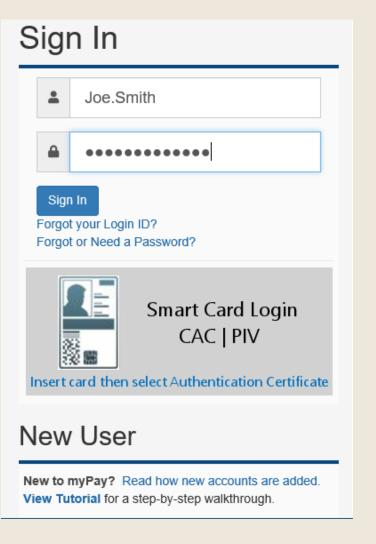




# Logging in to myPay









### myPay Main Menu

myPay 🕵

CHOOSE AN ACCOUNT -

Personal Settings

CONTACT US

Log Оит **Ü** 

#### ARMY ACTIVE

Home

#### **STATEMENTS**

Leave and Earnings Statement (LES)

Personal Statement of Military Compensation (PSMC)

IRS Form 1095

SDP Tax Statement 1099-INT

Student Loan Repayment Program (SLRP) W-2

Tax Statement (W-2)

Travel/Miscellaneous Tax Statement (W-2)

Court Orders

Travel Voucher Advice of Payment (AOP)

Turn On/Off Hard Copy Statements

#### PAY CHANGES

Allotments

Direct Deposit

Federal Withholding

Savings Deposit Program (SDP)

State Withholding

Thrift Savings Plan (TSP)

Thrift Savings Plan (TSP) Catch-up

#### ARMY ACTIVE

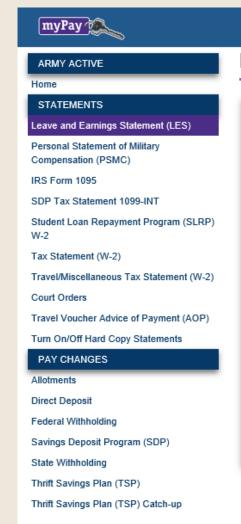
Your myPay Account was last accessed on June 11, 2020

#### WARNING

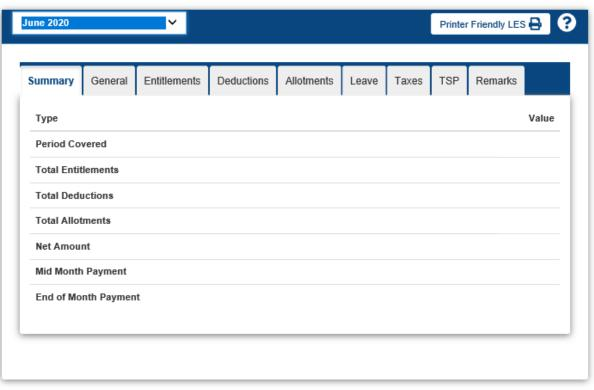
18 U.S.C. § 1030 prohibits unauthorized or fraudulent access to government computer systems. If the credentials you enter are not your own, you are in violation of this law and should exit this system immediately. Completing this action may subject you to a fine of up to \$5,000 or double the value of anything obtained via this unauthorized access, plus up to five years imprisonment.



### **LES**



#### LEAVE AND EARNINGS STATEMENT (LES)



CHOOSE AN ACCOUNT ▼

PERSONAL SETTINGS

CONTACT US

LOG OUT 🖒



# **Sample LES**

|                  |            | DE       | FEN!    | SE FINAI          | ICE A           | ND ACC                       | OUNT    | ING SE        | RVICE M                         | ILITA         | RY LE    | AVE          | AND    | EARNIN            | IGS S  | STATE        | MENT     |               |
|------------------|------------|----------|---------|-------------------|-----------------|------------------------------|---------|---------------|---------------------------------|---------------|----------|--------------|--------|-------------------|--------|--------------|----------|---------------|
| ID               | N/         | AME (La  | st, Fir | st,MI)            |                 | OC. SEC. N                   | 10. G   | RADE          | PAY DATE                        | E YR          | s svc    | ETS          | E      | BRANCH            | ADS    | N/DSSN       | PERIO    | D COVERED     |
|                  | RI         | AZ, ANNA | MARIE   | Ē                 |                 | "-""-0000                    | E       | 2             | 180529                          | 02            |          | 2602         | 202 /  | ARMY              | 4835   |              | 1-31 JU  | NE 20         |
|                  |            | ENT      | ITLEM   | ENTS              |                 |                              | DEDU    | JCTIONS       |                                 |               | AL       | LOTME        | NTS    |                   |        | S            | UMMAR    | Υ             |
|                  | Тур        | e        |         |                   | Amour           | nt Type                      |         |               | Amount                          | Туре          |          |              |        | Amount            | +Amt   | Fwd          |          | .00           |
| A                | BAS<br>BAS | E PAY    |         |                   | 1943.0<br>372.7 | 1 FICA-SO                    | SECUR   | ITY           | 134.01<br>120.47                |               |          |              |        |                   | +TOT   | ENT          |          | 2315.71       |
| C<br>D<br>E<br>F |            |          |         |                   |                 | FICA-MEI<br>SGLI<br>STATE TA |         |               | 28.17<br>25.00<br>.00           |               |          |              |        |                   | -TOT D | DED          |          | 1590.05       |
| G<br>H           |            |          |         |                   |                 | AFRH<br>TRADITION<br>ROTH TS | NAL TSF | •             | .50<br>97.15<br>97.15<br>362.00 |               |          |              |        |                   | -TOT A | LMT          |          | .00           |
| J                |            |          |         |                   |                 | MEAL DE<br>MID-MON           | DUCTION | NS            | 362.00<br>725.60                |               |          |              |        |                   | -NET   | AMT          |          | 725.66        |
| K<br>L<br>M      |            |          |         |                   |                 |                              |         |               |                                 |               |          |              |        |                   | -CR FV | VR           |          | .00           |
| N<br>O           |            |          |         |                   |                 |                              |         |               |                                 |               |          |              |        |                   | -EOM   |              |          | 725.66        |
|                  | TOTAL 2    |          |         |                   |                 | 1                            |         |               | 1590.05                         |               |          |              |        |                   | 18020  | EMS<br>7     | BLENDE   | ET PLAN       |
| LEAV             | _          | BF Bal   | Ernd    | Used              | Cr Bal          | ETS Bal                      | Lv Lost | t Lv Pa       | id Use/Lo                       | se FE         | D W      | age Per      | riod W | age YTD           | M/S    | Ex A         | dd'l Tax | Tax YTD       |
| LEAV             | E          | 12.5     | 5.5     | 0                 | 18.0            | 226.0                        |         | .0            | .0                              | .0 TAX        | KES      | 194          | 3.00   | 11658.00          | s      | 00           | .00      | 804.06        |
| FICA             | - 1        | Wage Pe  | eriod   | Soc Wage          | YTD S           | oc Tax YTI                   | Med     | Wage YT       | D Med Tax                       | (YTD          | STATE    | St W         | age Pe | riod W            | age Y  | TD M/        | S Ex     | Tax YTD       |
| TAXE             | S          | 231      | 5.71    | 116               | 58.00           | 722.82                       |         | 11658.0       | 00                              | 169.02        | TAXES    | TX           |        | 43.00             | 1165   | 8.00         | S 00     | .00           |
| PAY              |            | BAQ Ty   | /pe E   | BAQ Depn          | VHA Zi          | p Rent An                    | nt S    | hare          | Stat                            | JFT           | R De     | pns          | 2D JFT | R BAS             | Type   | Charity '    | YTD TPC  |               |
| DATA             | -          |          | GLE     | 0                 | 2920            | -                            | 00      | 1             |                                 | R             |          | 0            | · -    |                   |        |              | .00      | ECM1PT40      |
| PLAN             |            |          | Base    | Pay Rate          | Base P          | ay Current<br>.00            |         | Pay Rate<br>0 | Spec Pay                        | Curren<br>.00 | 1        | ay Rate<br>0 | Inc Pa | ay Current<br>.00 | 1      | s Pay R<br>0 | ate Bonu | s Pay Current |
| ROTI             | I PI       | ΔΝ       | Base    | Pay Rate          | Base P          | ay Current                   | Spec F  | Pay Rate      | Spec Pay                        | Curren        | t Inc Pa | y Rate       | Inc Pa | ay Current        | Bonu   | s Pay R      | ate Bonu | s Pay Current |
|                  |            |          |         | 5                 |                 | .00.                         |         | 0             |                                 | .00           | 0        | 0            |        | .00               |        | 0            |          | .00           |
| CM A             |            | •        | '       | AGCY-AUT<br>33.75 | 0               | AGC-N<br>134                 |         |               |                                 |               |          |              |        |                   |        |              |          |               |
| CON              | TRIB       | UTIONS   | YT      | D Deductio        | ns Y            | TD TSP De                    | ferred  | YTD TS        | P Exempt                        | Y             | TD ROT   | Ή            | YTD 1  | SP AGCY           | /-AUT  | O YT         | D TSP AC | SCY-MATCH     |
| TOTA             | LS         |          |         | 1165.8            |                 | 582.90                       |         |               | 00                              |               | .00      |              |        | 167.95            |        |              | 582      | 2.90          |
|                  |            |          |         |                   |                 |                              |         |               |                                 |               |          |              |        |                   |        |              |          |               |
| REMA             | RKS        | :        |         | Y                 | TD ENTI         | TLE 22174.                   | 26      |               | YTD DEDUC                       | T 125         | 559.56   |              |        |                   |        |              |          |               |
| 1                |            |          |         |                   |                 |                              |         |               |                                 |               |          |              |        |                   |        |              |          |               |

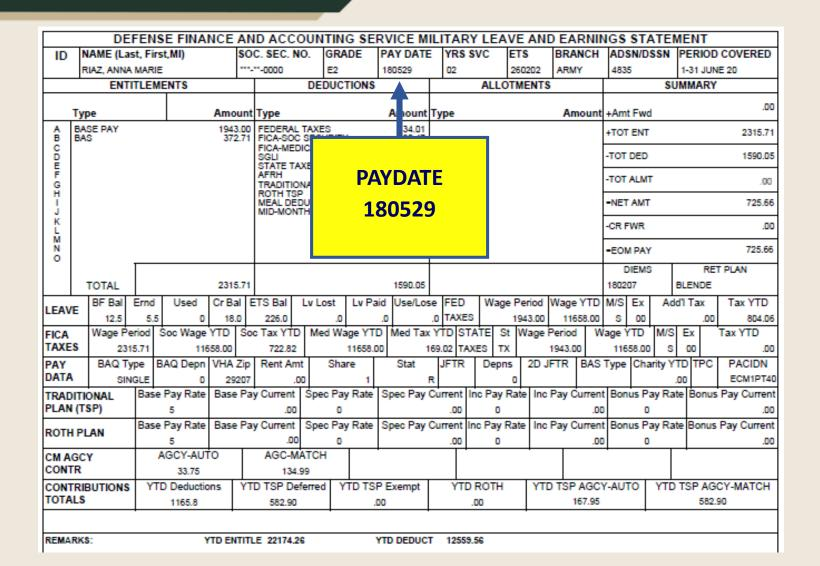


### **Personal Information**

|             |          | DEI      | FENS      | E FINAI    | NCE A         | AND ACC                      | OUN.   | TING SE  | RVICE M                   | ILITAI   | RY LE   | AVE           | AND E   | EARNIN    | IGS STA         | ATEM    | ENT          |                   |
|-------------|----------|----------|-----------|------------|---------------|------------------------------|--------|----------|---------------------------|----------|---------|---------------|---------|-----------|-----------------|---------|--------------|-------------------|
| ID          | N/       | AME (Las | st, First | t,MI)      |               | SOC. SEC.                    | NO.    | GRADE    | PAY DAT                   | E YRS    | SVC     | ETS           | В       | RANCH     | ADSN/D          | SSN F   | PERIOD       | COVERED           |
|             | R        | OGERS, M | ARK ED    | WARD       |               | ***-"-0000                   |        | E2       | 1804205                   | 02       |         | 2601          | 05 A    | RMY       | 4835            | - 1     | 1-31 JUN     | E 20              |
|             |          | ENTI     | TLEME     | NTS        |               |                              | DEC    | UCTION   | 5                         |          | ALL     | OTME          | NTS     |           |                 | SU      | MMARY        |                   |
|             | Тур      | e        |           |            | Amou          | ınt Type                     |        |          | Amount                    | Туре     |         |               |         | Amount    | +Amt Fwd        | ı       |              | .00               |
| AB          | BAS      |          |           |            | 1943.<br>372. | 71 FICA-SC                   | C SECU | RITY     | 122.41<br>120.47          |          |         |               |         |           | +TOT ENT        |         |              | 3695.71           |
| CDEF        | BAH      | 1        |           |            | 1380.         | .00 FICA-ME<br>SGLI<br>STATE |        |          | 28.17<br>25.00<br>.00     |          |         |               |         |           | -TOT DED        |         |              | 2095.76           |
| G<br>H      |          |          |           |            |               | AFRH<br>SGLI FA<br>TRADIT    |        |          | .50<br>5.00               |          |         |               |         | ŀ         | -TOT ALMI       | Г       |              | .00               |
| J           |          |          |           |            |               | ROTH T<br>MID-MO             | 3P     |          | 97.15<br>97.15<br>1599.91 |          |         |               |         |           | -NET AMT        |         |              | 1599.95           |
| K<br>L<br>M |          |          |           |            |               |                              |        |          |                           |          |         |               |         |           | -CR FWR         |         |              | .00               |
| N<br>O      |          |          |           |            |               |                              |        |          |                           |          |         |               |         |           | EOM PAY         |         |              | 1599.95           |
|             | Т        | TOTAL    |           |            | 3695.         | 71                           |        |          | 2095.76                   |          |         |               |         |           | DIEMS<br>180102 |         | RET<br>LENDE | T PLAN            |
| LEAV        | E        |          | Ernd      | Used       | Cr Bal        |                              | Lv Lo  |          |                           | se FED   |         | ge Per        |         | age YTD   |                 | Add     | 1 Tax        | Tax YTD           |
|             | $\dashv$ | Wage Pe  | 2.5       | oc Wage    | 5.5<br>VTD    | 226.0<br>Soc Tax YT          | D Mar  | .0 O.    | .0  <br>TD   Med Ta:      |          | _       | 3206<br>St Wa | age Per | 32457.89  | M 01<br>age YTD | M/S     | .00<br>Ex    | 734.46<br>Tax YTD |
| FICA        |          | _        | 3.00      | _          | 58.00         | 722.8                        | - 1    | 11658    | - 1                       | 169.02 T | - 1     | TN VV         | -       | 3.00      | 11658.00        |         | 01           | .00               |
| PAY         |          | BAQ Ty   |           | AQ Depn    |               |                              |        | Share    | Stat                      | JETR     |         |               | 2D JFT  |           | Type Cha        |         |              | PACIDN            |
| DATA        |          | MARE     |           | SPOUSE     | 292           |                              | .00    | 1        |                           | R        | .       | 0             |         |           | .,,,,,          | .0      |              | ECM1PT40          |
| TRAD        | ITIO     | NAL      | Base      | Pay Rate   | Base          | Pay Curren                   | Spec   | Pay Rate | Spec Pay                  | Current  | Inc Pa  | y Rate        | Inc Pa  | y Current | Bonus Pa        | ay Rate | Bonus        | Pay Current       |
| PLAN        | (TS      | P)       |           | 5          |               | .0.                          | 0      | 0        |                           | .00      | 0       | )             |         | .00       | 0               |         |              | .00               |
| ROTH        | I PI     | ΔΝ       | Base      | Pay Rate   | Base          | Pay Curren                   | Spec   | Pay Rate | Spec Pay                  | Current  | Inc Pay | y Rate        | Inc Pa  | y Current | Bonus Pa        | ay Rate | Bonus        | Pay Current       |
| KOII        |          | A14      |           | 5          |               |                              | 0      | 0        |                           | .00      | 0       | )             |         | .00       | 0               |         |              | .00               |
| CM A        |          | 1        | A         | GCY-AUT    | 0             |                              | MATCH  |          |                           |          |         |               |         |           |                 |         |              |                   |
| CONT        |          |          | 1.77      | 33.75      |               |                              | 4.99   |          |                           |          |         |               |         |           |                 |         |              |                   |
| CONT        |          | UTIONS   | YTE       | ) Deductio | ns            | YTD TSP D                    |        | YTD T    | SP Exempt                 | YT       | D ROTI  | H             | YTD T   | SP AGCY   | -AUTO           | YTD     |              | CY-MATCH          |
| TOTA        | La       |          |           | 1165.8     |               | 582.9                        | )      |          | .00                       |          | .00     |               |         | 167.95    |                 |         | 582.9        | 90                |
|             |          |          |           |            |               |                              |        |          |                           |          |         |               |         |           |                 |         |              |                   |
| REMA        | RKS      | :        |           | Y          | TD ENT        | TITLE 22174                  | 26     |          | YTD DEDUC                 | T 1255   | 59.56   |               |         |           |                 |         |              |                   |
|             |          |          |           |            |               |                              |        |          |                           |          |         |               |         |           |                 |         |              | · ·               |



### **Paydate**





# **Pay Period**

|                            | DEI              | ENS     | E FINAI    | NCE A         | AND ACC                      | OUNT   | ING SE   | RVICE M                         | ILITAI         | RY LE | AVE          | AND    | EARNII           | NGS    | STAT         | ГЕМЕ     | NT       |                    |
|----------------------------|------------------|---------|------------|---------------|------------------------------|--------|----------|---------------------------------|----------------|-------|--------------|--------|------------------|--------|--------------|----------|----------|--------------------|
| ID                         | NAME (Las        | t, Firs | t,MI)      | 5             | SOC. SEC. I                  | IO. G  | RADE     | PAY DATE                        | YRS            | SVC   | ETS          | •      | BRANCH           | AD:    | SN/DSS       | SN P     | ERIOD    | COVERED            |
|                            | RIAZ, ANNA       | MARIE   |            | -             | ***-**-0000                  | E      | 2        | 180529                          | 02             |       | 260          | 202    | ARMY             | 483    | 5            | 1-       | -31 JUNE | 20                 |
|                            | ENTI             | TLEME   | ENTS       |               |                              | DED    | UCTIONS  |                                 |                | AL    | LOTM         | NTS    |                  |        |              | SUM      | MARY     |                    |
|                            | Туре             |         |            | Amou          | ınt Type                     |        |          | Amount                          | Type           |       |              |        | Amount           | +Am    | t Fwd        |          |          | .00                |
| A<br>B                     | BASE PAY<br>BAS  |         |            | 1943.<br>372. | 71 FICA-SO                   | SECUE  |          | 134.01<br>120.47                |                |       |              |        |                  | +ТОТ   | ENT          |          |          | 2345.74            |
| A<br>B<br>C<br>D<br>E<br>F |                  |         |            |               | FICA-MEI<br>SGLI<br>STATE TA |        |          | 28.17<br>25.00<br>.00           |                |       |              |        |                  | -тот   | DED          | <b>D</b> | 4)/ D    |                    |
| F<br>G<br>H                |                  |         |            |               | AFRH<br>TRADITION<br>ROTH TS |        | P        | .50<br>97.15<br>97.15<br>362.00 |                |       |              |        |                  | -тот   | ALM          | P        | AY P     | ERIOD              |
| J                          |                  |         |            |               | MEAL DE<br>MID-MON           | DUCTIO |          | 362.00<br>725.60                |                |       |              |        |                  | -NET   | T AM         | 1        | L-30     | JUNE               |
| K<br>L<br>M                |                  |         |            |               |                              |        |          |                                 |                |       |              |        |                  | -CR F  | FWR          |          |          |                    |
| N<br>O                     |                  |         |            |               |                              |        |          |                                 |                |       |              |        |                  | -EON   | M PA         |          |          |                    |
|                            |                  |         |            |               |                              |        |          |                                 |                |       |              |        |                  |        | DIEMS        | $\Box$   | RET      | PLAN               |
|                            | TOTAL            |         |            | 2315.         | 71                           |        |          | 1590.05                         |                |       |              |        |                  | 1802   | 07           | BL       | ENDE     |                    |
| LEAV                       | _ BF Bal         | Ernd    | Used       | Cr Bal        | ETS Bal                      | Lv Los | t LvPa   | aid Use/Los                     | se FED         | W     | age Pe       | riod V | Vage YTD         | M/S    | Ex           | Add1     | Tax      | Tax YTD            |
| LEAV                       | 12.5             | 5.5     | 0          | 18.0          | 226.0                        |        | .0       | .0                              | .D TAX         | ES    |              | 3.00   | 11658.00         | s      | 00           |          | .00      | 804.06             |
| FICA                       | Wage Pe          | riod S  | oc Wage    | YTD :         | Soc Tax YTI                  | Med    | Wage YT  | D Med Tax                       | YTDS           | TATE  | St W         | age P  | eriod W          | lage \ | YTD I        | M/S E    | x        | Tax YTD            |
| TAXE                       | S 2315           |         |            | 58.00         | 722.82                       |        | 11658.0  | 00 1                            | 169.02 T       | AXES  | TX           | 19     | 943.00           | 116    | 58.00        | S        | 00       | .00                |
| PAY                        | BAQ Ty           | pe B    | AQ Depn    | VHA Z         | ip Rent An                   | nt S   | Share    | Stat                            | JFTR           | De    | pns          | 2D JF  | TR BAS           | Type   | Charit       | ty YTD   | TPC      | PACIDN             |
| DATA                       | SING             | GLE     | 0          | 292           | 07 .                         | 00     | 1        |                                 | R              |       | 0            |        |                  |        |              | .00      |          | ECM1PT40           |
|                            | ITIONAL<br>(TSP) | Base    | Pay Rate   | Base          | Pay Current<br>00.           | Spec   | Pay Rate | Spec Pay                        | Current<br>.00 | 1     | ay Rate<br>o | Inc P  | ay Curren<br>.00 | 1      | ius Pay<br>0 | Rate     | Bonus    | Pay Current<br>00. |
|                            |                  | Rase    | Pay Rate   | Rase          | Pay Current                  | Spec   |          | Spec Pay                        |                |       |              | Inc P  |                  |        |              | Rate     | Bonus    |                    |
| ROTH                       | IPLAN            |         | 5          |               | .00                          |        | 0        | opeo i uy                       | .00            |       | 0            |        | .00              |        | 0            | - Carc   | 201123   | .00                |
| CM A                       |                  | Α       | GCY-AUT    | 0             | AGC-N                        | ATCH   |          |                                 |                | -     |              |        |                  |        |              |          |          |                    |
| CONT                       | R                |         | 33.75      |               | 134                          |        |          |                                 |                |       |              |        |                  |        |              | $\perp$  |          |                    |
|                            | RIBUTIONS        | YTE     | ) Deductio | ns '          | YTD TSP D                    | ferred | YTD TS   | P Exempt                        | YT             | D ROT | Н            | YTD    | TSP AGC          | Y-AU   | TO Y         | YTD T    | SP AGO   | Y-MATCH            |
| TOTA                       | LS               |         | 1165.8     |               | 582.90                       |        |          | .00                             |                | .00   |              |        | 167.95           |        |              |          | 582.9    | 0                  |
|                            |                  |         |            |               |                              |        |          |                                 |                |       |              |        |                  |        |              |          |          |                    |
| REMA                       | RKS:             |         | · ·        | TD ENT        | TTLE 22174.                  | 96     |          | YTD DEDUC                       | T 125          | 59.56 |              |        |                  |        |              |          |          |                    |
|                            |                  |         |            |               |                              | -      |          |                                 |                |       |              |        |                  |        |              |          |          |                    |



### **Entitlements, Deductions, Allotments, and Summary**

|             |       | DEF       | FENS     | E FINAI      | ICE /         | ANI   | D ACCO                         | UNT     | NG SE         | RVICE M                   | ILITA   | RY LI         | EAVE    | AND    | EARNII    | VGS      | STA         | TEM           | ENT         |                   |
|-------------|-------|-----------|----------|--------------|---------------|-------|--------------------------------|---------|---------------|---------------------------|---------|---------------|---------|--------|-----------|----------|-------------|---------------|-------------|-------------------|
| ID          | N     | IAME (Las | t, First | t,MI)        | 5             | soc   | . SEC. NO                      | ). G    | RADE          | PAY DAT                   | E YR    | s svc         | ETS     | 5 E    | BRANCH    | AD:      | SN/DS       | SN F          | PERIOD      | COVERED           |
|             | R     | OGERS, M  | ARK ED   | WARD         |               |       | -0000                          | E       |               | 1804205                   | 02      |               | 260     | 105    | ARMY      | 483      | 5           | 1             | 1-31 JUN    | E 20              |
|             |       | ENTI      | TLEME    | NTS          |               |       |                                | DEDU    | ICTIONS       |                           |         | AL            | LOTME   | ENTS   |           |          |             | SUN           | MARY        |                   |
|             | Тур   | oe .      |          |              | Amou          | ınt 1 | Туре                           |         |               | Amount                    | Туре    |               |         |        | Amount    | +Am      | t Fwd       |               |             | .00               |
| A           | BAS   |           |          |              | 1943.<br>372. | 71    | FEDERAL<br>FICA-SOC            | SECUR   | ITY           | 122.41<br>120.47          |         |               |         |        |           | +TOT     | ENT         |               |             | 3695.71           |
| A B C D E F | BA    | н         |          |              | 1380.         |       | FICA-MEDI<br>SGLI<br>STATE TAX |         |               | 28.17<br>25.00<br>.00     | 1       |               |         |        |           | -тот     | DED         |               |             | 2095.76           |
| G<br>H      |       |           |          |              |               |       | AFRH<br>SGLI FAM/<br>TRADITION |         |               | 5.00<br>5.00              | 1       |               |         |        |           | -тот     | ALMT        |               |             | .00               |
| J           |       |           |          |              |               | - 1   | ROTH TSP<br>MID-MONT           |         |               | 97.15<br>97.15<br>1599.91 |         |               |         |        |           | -NET     | TAMT        |               |             | 1599.95           |
| K<br>L<br>M |       |           |          |              |               |       |                                |         |               |                           |         |               |         |        |           | -CR F    | FWR         |               |             | .00               |
| N<br>O      |       |           |          |              |               | _     |                                |         |               |                           |         |               |         |        |           |          | M PAY       |               |             | 1599.95           |
|             | ١,    | TOTAL     |          |              | 3695.         | 71    |                                |         |               | 2095.76                   |         |               |         |        |           | 1801     | DIEMS<br>02 | В             | RE<br>LENDE | T PLAN            |
| LEA         | /E    |           | Ernd     | Used         |               | E     |                                | Lv Lost |               | - 1                       |         |               | -       | - 1    | age YTD   | 1 1      | 1 1         | Add           | l Tax       | Tax YTD           |
| FICA        |       | Wage Pe   | 2.5      | oc Wage      | 5.5<br>VTD 1  | Soo   | Tax YTD                        | Mod l   | .0<br>Wage VT | .0  <br>D   Med Ta:       | .0 TAX  | $\overline{}$ |         | age Pe | 32457.89  | M<br>age | O1          | M/S           | .00<br>Ex   | 734.46<br>Tax YTD |
| TAXE        |       | 1943      |          |              | 58.00         | 300   | 722.82                         | mea     | 11658.0       |                           | 169.02  |               | TN      | -      | 43.00     | -        | 58.00       | M             | 01          | .00               |
| PAY         |       | BAQ Ty    |          | AQ Depn      |               | 7ip   | Rent Amt                       | S       | hare          | Stat                      | JETE    |               |         | 2D JFT |           |          | Chari       | tv YTI        |             | PACIDN            |
| DATA        | A     | MARE      |          | SPOUSE       | 292           |       | .00                            | ,       | 1             |                           | R       | _             | 0       |        |           | 7,       |             | .0            | 1           | ECM1PT40          |
| TRAI        | OITK  | ONAL      | Base     | Pay Rate     | Base          | Pay   | Current                        | Spec F  | ay Rate       | Spec Pay                  | Current | Inc P         | ay Rate | Inc Pa | ay Curren | t Bon    | ius Pay     | y Rate        | Bonus       | Pay Curren        |
| PLAN        | V (TS | SP)       |          | 5            |               |       | .00                            |         | 0             |                           | .00     |               | 0       |        | .00       |          | 0           |               |             | .00               |
| ROTI        | H PL  | _AN       | Base     | Pay Rate     | Base          | Pay   | Current<br>.00                 | Spec F  | -             | Spec Pay                  |         | 1             |         | Inc Pa | •         | 1        |             | y Rate        | Bonus       | Pay Current       |
| CM A        | 001   |           | Δ        | 5<br>GCY-AUT | 0             | Т     | AGC-MA                         | тсн     | 0             |                           | .00     | 1             | 0       |        | .00       | 1        | 0           | $\overline{}$ |             | .00               |
| CON         |       | ĭ         | ^        | 33.75        |               |       | 134.9                          |         |               |                           |         |               |         |        |           |          |             |               |             |                   |
|             |       | BUTIONS   | YTE      | ) Deductio   | ns            | YTD   | TSP Def                        | erred   | YTD TS        | P Exempt                  | Y       | TD RO         | TH      | YTD.   | TSP AGC   | Y-AU     | TO Y        | YTD T         | SP AG       | CY-MATCH          |
| TOTA        | ALS   |           |          | 1165.8       |               |       | 582.90                         |         | ا             | 00                        |         | .00           |         |        | 167.95    |          | $\perp$     |               | 582.        | 90                |
|             |       |           |          |              |               |       |                                |         |               |                           |         |               |         |        |           |          |             |               |             |                   |
| REMA        | RKS   | š:        |          | Y            | TD ENT        | TITLE | E 22174.26                     | ;       | ,             | YTD DEDUC                 | T 125   | 59.56         |         |        |           |          |             |               |             |                   |



## **Entitlements**

|                 | DEFENSE FINA                 | NCE AN      | D ACCO              | UNTING S          | ERVICE M                  | ILITAR   | RY LEAVE  | AND EA       | RNINGS S           | TATEM       | ENT       |                 |
|-----------------|------------------------------|-------------|---------------------|-------------------|---------------------------|----------|-----------|--------------|--------------------|-------------|-----------|-----------------|
| ID N            | NAME (Last, First,MI)        | SO          | C. SEC. NO          | D. GRADE          | PAY DATE                  | YRS      | SVC ET    | S BRAN       | NCH ADS            | I/DSSN F    | PERIOD    | COVERED         |
| R               | ROGERS, MARK EDWARD          | ****        | **-0000             | E2                | 1804205                   | 02       | 26        | 0105 ARMY    | Y 4835             | 1           | 1-31 JUNE | E 20            |
|                 | ENTITLEMENTS                 |             |                     | DEDUCTION         | IS                        |          | ALLOTA    | IENTS        |                    | SUN         | MARY      |                 |
| EN              | TITLEMENTS                   |             |                     |                   | Amount                    | Туре     |           | Am           | ount +Amt F        | -wd         |           | .00             |
|                 |                              |             | -SOC                | TAXES<br>SECURITY | 122.41<br>120.47          |          |           |              | +TOT E             | NT          |           | 3695.7          |
| (PAYS           | & ALLOWANCES)                |             | -MEDI               | CARE<br>KES       | 28.17<br>25.00<br>.00     |          |           |              | -TOT D             | ED          |           | 2095.70         |
|                 |                              |             |                     | SPOUSE<br>NAL TSP | .50<br>5.00<br>97.15      |          |           |              | -TOT A             | LMT         |           | .00             |
|                 |                              |             | H TSP               | H-PAY             | 97.15<br>97.15<br>1599.91 |          |           |              | -NET A             | MT          |           | 1599.9          |
| BASE PAY        | 194                          | 3.00        |                     |                   |                           |          |           |              | -CR FV             | /R          |           | .00             |
| BAS             | 37                           | 2.71        |                     |                   |                           |          |           |              | -EOM               | PAY         |           | 1599.95<br>PLAN |
|                 |                              |             |                     |                   | 2095.76                   |          |           |              | 180102             |             | LENDE     | PLAN            |
| BAH             | 138                          | 0.00        | al I                | Lv Lost Lv        | Paid Use/Los              | se FED   | Wage P    | eriod Wage   | YTD M/S E          | x Add       | Tax       | Tax YTD         |
|                 |                              |             | 5.0                 | .0                | .0                        | .0 TAXE  |           |              | 57.89 M            | 01          | .00       | 734.46          |
|                 |                              |             | YTD                 | Med Wage \        | TD Med Tax                | YTDS     | TATE St \ | Nage Period  | Wage YT            | D M/S       | Ex        | Tax YTD         |
|                 |                              |             | 2.82                | 1165              | 8.00                      | 69.02 TA | AXES TN   | 1943.00      |                    |             | 01        | .0              |
|                 |                              |             | t Amt               | Share             | Stat                      | JFTR     | Depns     | 2D JFTR      | BAS Type           | Charity YTI | TPC       | PACIDN          |
|                 |                              |             | .00                 |                   | -                         | R        | 0         |              |                    | .0          |           | ECM1PT4         |
|                 | 0.00                         |             |                     | Spec Pay Ra       | te Spec Pay               |          | _         | e Inc Pay Co |                    | -           | Bonus     | Pay Curren      |
| TOTAL           | 369!                         | <b>5./1</b> | .00                 | 0                 |                           | .00      | 0         | ļ            | .00                | 0           |           | .00             |
| ROTHPL          | LAN                          | ī           |                     | Spec Pay Ra       | te Spec Pay               |          |           | e Inc Pay Co |                    |             | Bonus     | •               |
|                 | 5                            |             | .00                 | 0                 |                           | .00      | 0         |              | .00                | 0           | <u> </u>  | .00             |
| CM AGC<br>CONTR | -                            | 10          | AGC-MA              |                   |                           |          |           |              |                    |             |           |                 |
|                 | 33.75<br>BUTIONS YTD Deducti | ne VT       | 134.9<br>D TSP Defe | _                 | SP Exempt                 | VT       | D ROTH    | VTD TCD      | AGCY-AUTO          | VTD         | CD VCC    | Y-MATCH         |
| TOTALS          | 00110110                     | UIIS   Y II | 582.90              | ened TID          | .00                       | TIL      | .00       |              | AGCY-AUTO<br>57.95 | יטיז        | 582.9     |                 |
| 1577125         | 1103.0                       |             | 302.50              |                   | .00                       |          | .00       |              |                    |             | 002.5     |                 |
| REMARKS         | S:                           | YTD ENTITL  | E 22174.26          | 1                 | YTD DEDUC                 | T 1255   | 9.56      |              |                    |             |           |                 |



# **Deductions**

|   |                  | ANCE A   | ND ACCOUN       | ITING SE | RVICE MI   | LITARY I | LEAVE      | AND I         | EARNIN              | IGS STAT               |             |                         |
|---|------------------|----------|-----------------|----------|------------|----------|------------|---------------|---------------------|------------------------|-------------|-------------------------|
| ID NAME (Las                                | t, First,MI)     | -        | OC. SEC. NO.    | GRADE    | PAY DATE   | YRS SV   | C ETS      | -  -          | RANCH               | ADSN/DS                | SN PER      | IOD COVERED             |
| -   | ARK EDWARD       | -        | **-**-0000      | E2       | 1804205    | 02       |            |               | RMY                 | 4835                   |             | JUNE 20                 |
| ENTI  | TLEMENTS         |          | DE              | DUCTIONS |            |          | ALLOTM     | ENTS          |                     |                        | SUMMA       | ARY                     |
| Туре  |                  |          | DED             | UCTIO    | NS         |          |            |               | Amount              | +Amt Fwd               |             | .00.                    |
| A BASE PAY<br>B BAS                         |                  |          |                 |          |            |          |            |               |                     | +TOT ENT               |             | 3695.71                 |
| A BASE PAY<br>B BAS<br>C BAH<br>D<br>E<br>F |                  | FEDE     | RAL TAX         | ES       | 12         | 2.41     |            |               |                     | -TOT DED               |             | 2095.76                 |
| G<br>H                                      |                  | FICA     | -SOC. SEC       | CURITY   | <b>1</b> 2 | 20.47    |            |               |                     | -TOT ALMT              |             | .00                     |
| J   |                  | FICA     | -MEDICA         | RE       |            | 28.17    |            |               |                     | NET AMT                |             | 1599.95                 |
| L<br>M                                      |                  | SGLI     |                 |          |            | 25.00    |            |               |                     | -CR FWR                |             | .00.                    |
| o I   |                  | 0.0.     |                 |          | •          |          |            |               |                     | -EOM PAY<br>DIEMS      |             | 1599.95<br>RET PLAN     |
| TOTAL                                       |                  | AFRI     | 4               |          |            | .50      |            |               |                     | 180102                 | BLEN        |                         |
| LEAVE BF Bal                                | Ernd Used        | SGLI     | FAM/SPO         | OUSE     |            | 5.00     |            | - 1           | age YTD<br>32457.89 | M/S Ex                 | Add'l Ta    | x Tax YTD<br>.00 734.46 |
| FICA Wage Per                               | riod Soc Wa      | TRAI     | DITIONAL        | . TSP    | g          | 7.15     | E St W     | lage Per      | iod W               | age YTD                | M/S Ex      | Tax YTD                 |
| PAY BAQ Typ                                 |                  | ROTI     | H TSP           |          | g          | 7.15     | TN<br>epns | 194<br>2D JFT | 3.00<br>R RAST      | 11658.00<br>Type Chari | M 01        | .00<br>PC PACIDN        |
| DATA MARR                                   | SPOU             | DAID.    | -MONTH-         | DAY      | 150        | 99.91    | . 0        |               |                     | .                      | .00         | ECM1PT40                |
| TRADITIONAL<br>PLAN (TSP)                   | Base Pay Ra<br>5 | - יטווטי | -IVIOIVI H-     | PAI      | 13:        | 77.71    | Pay Rate   | Inc Pa        | y Current<br>.00    | Bonus Pay              | Rate Bo     | nus Pay Current<br>.00  |
| ROTH PLAN                                   | Base Pay Ra<br>5 | тот      | ΔΙ              |          | 200        | 95.76    | ay Rate    | Inc Pa        | y Current           | Bonus Pay              | Rate Bo     | nus Pay Current<br>.00  |
| CM AGCY                                     | AGCY-A           | 101      | <u> </u>        |          | 203        | 73.70    | ř-         | -             | .00                 |                        | <del></del> | .00                     |
| CONTR                                       | 33.75            |          | 134.99          |          |            |          |            |               |                     |                        |             |                         |
| CONTRIBUTIONS<br>TOTALS                     | YTD Deduc        |          | TD TSP Deferred |          | P Exempt   | YTD RO   | HTC        | YTDT          | SP AGCY<br>167.95   | '-AUTO                 |             | AGCY-MATCH<br>582.90    |
|   | 1100.0           |          | 002.50          | -        |            | .00      |            |               |                     |                        |             |                         |
| REMARKS:                                    |                  | YTD ENTI | TLE 22174.26    |          | YTD DEDUCT | 12559.56 |            |               |                     |                        |             |                         |



#### **Court Orders**

#### ARMY ACTIVE

Home

#### STATEMENTS

Leave and Earnings Statement (LES)

Personal Statement of Military Compensation (PSMC)

IRS Form 1095

SDP Tax Statement 1099-INT

Student Loan Repayment Program (SLRP) W-2

Tax Statement (W-2)

Travel/Miscellaneous Tax Statement (W-2)

#### Court Orders

Travel Voucher Advice of Payment (AOP)

Turn On/Off Hard Copy Statements

#### PAY CHANGES

Allotments

Direct Deposit

Federal Withholding

Savings Deposit Program (SDP)

State Withholding

Thrift Savings Plan (TSP)

Thrift Savings Plan (TSP) Catch-up

#### COURT ORDERS


myPay was not able to locate a Court Order/Notification for the last 30 days or a Military Commercial Debt order for the last 90 days.

If you have a question regarding a garnishment, please contact us using this link.



## **Allotments**

|               | DEF                             | ENS         | E FINAI          | NCE A           | AND ACC                       | OUNT    | ING SE   | RVICE M   | ILITA  | RY LEA      | VE ANI   | D EARNIN    | IGS ST  | ATEM     | IENT          |                   |
|---------------|---------------------------------|-------------|------------------|-----------------|-------------------------------|---------|----------|-----------|--------|-------------|----------|-------------|---------|----------|---------------|-------------------|
| ID            | NAME (Las                       | t, First    | t,MI)            | S               | OC. SEC. I                    | 10. G   | RADE     | PAY DATE  | YR     | s svc       | ETS      | BRANCH      | ADSN/D  | SSN      | PERIOD        | COVERED           |
|               | ROGERS, MA                      | ARK ED      | WARD             |                 | **-**-0000                    |         | 2        | 1804205   | 02     |             | 260105   | ARMY        | 4835    |          | 1-31 JUN      | E 20              |
|               | ENTI                            | LEME        | NTS              |                 |                               | DED     | UCTIONS  | i         |        | ALLO        | TMENTS   | 5           |         | SU       | MMARY         |                   |
|               | Туре                            |             |                  | Amou            | nt Type                       |         |          |           |        | <u> </u>    |          | ITC         |         |          |               | .00               |
| A             | BASE PAY<br>BAS                 |             | •                | 1943.0<br>372.7 | 71 FICA-SO                    | C SECUR |          |           |        | ALLO1       | IVIEI    | 113         |         |          |               | 3695.71           |
| A B C D E F G | BAH                             |             |                  | 1380.0          | OD FICA-ME<br>SGLI<br>STATE T |         |          |           |        |             |          |             |         |          |               | 2021.31           |
| F             |                                 |             |                  |                 | AFRH<br>SGLI FAI              | WSPOUS  |          | SAVIN     | IGS    | BOND        | )        | 10          | 00.00   |          |               | 148.90            |
| J             |                                 |             |                  |                 | ROTH TS<br>MID-MON            | P       |          | ADD'I     | LIF    | E INSU      | JRAN     | ICE 1       | L8.75   |          |               | 1525.50           |
| K<br>L<br>M   |                                 |             |                  |                 |                               |         |          | TRICA     | RE     | DENTA       | \L       | 3           | 0.15    |          |               | .00               |
| N<br>O        | l ,                             |             |                  |                 |                               |         |          |           |        |             |          |             |         |          |               | 1525.50           |
|               | TOTAL                           |             |                  | 3695.7          | 71                            |         |          |           |        |             |          |             |         | E        | RET<br>BLENDE | T PLAN            |
| LEAV          | /E BF Bal E                     | Ernd<br>2.5 | Used             | Cr Bal          | ETS Bal<br>226.0              | Lv Los  | t LvP    |           |        |             |          |             |         | Add      | 11 Tax<br>.00 | Tax YTD<br>734.46 |
| FICA          | _                               |             | oc Wage          |                 | Soc Tax YTI                   | Med     | Wage Y   |           |        |             |          |             |         | /S       | Ex            | Tax YTD           |
| TAXE          |                                 | .00         | 116              | 58.00           | 722.82                        |         | 11658    |           |        |             |          |             |         | м        | 01            | .00               |
| PAY           | BAQ Typ                         | e B         | AQ Depn          | VHA Z           | ip Rent Ar                    | nt S    | Share    |           |        |             |          |             |         | Y        | DITPC         | PACIDN            |
| DATA          | MARR.                           | IED         | SPOUSE           | 2920            | . 70                          | 00      | 1        | Tota      |        |             |          | 14          | 18.90   | .0       | 00            | ECM1PT40          |
| TRAI          | DITIONAL                        | Base        | Pay Rate         | Base F          | ay Current                    | Spec    | Pay Rate |           |        |             |          |             |         | Rat      | e Bonus       | Pay Current       |
| PLAN          | I (TSP)                         |             | 5                |                 | .00                           |         | 0        |           | .00    | _           |          | .00         | 0       | 1        |               | .00               |
| ROTE          | I PLAN                          | Base        | Pay Rate         | Base F          | Pay Current                   | Spec    | Pay Rate | Spec Pay  | Curren | t Inc Pay F | Rate Inc | Pay Current | Bonus P | ay Rat   | e Bonus       | Pay Current       |
|               | 5 .00  MAGCY AGCY-AUTO AGC-MATC |             |                  |                 |                               |         |          |           | .00    | 0 0         |          | .00         | 0       | <u> </u> |               | .00               |
| CON A         |                                 | А           | GCY-AUT<br>33.75 | 0               |                               | ATCH    |          |           |        |             |          |             |         |          |               |                   |
| CON           | TRIBUTIONS                      | YTE         | ) Deductio       | ns \            | YTD TSP D                     | eferred | YTD TS   | P Exempt  | Y      | TD ROTH     | YTE      | TSP AGCY    | -AUTO   | YTD      | TSP AG        | CY-MATCH          |
| TOTA          | LS                              |             | 1165.8           |                 | 582.90                        |         |          | .00       |        | .00         |          | 167.95      |         |          | 582.9         | 90                |
|               |                                 |             |                  |                 |                               |         |          |           |        |             | -        |             |         |          |               |                   |
| REMA          | RKS-                            |             |                  | TD ENT          | ITLE 22174.                   | 26      |          | YTD DEDUC | T 125  | 559.56      |          |             |         |          |               |                   |
| 1.02.00       |                                 |             |                  |                 |                               |         |          |           |        |             |          |             |         |          |               |                   |



### **Types of Allotments**



**Discretionary** 

Individual, institution, business

**Maximum of six** 



**Non-discretionary** 

Designated agency or purpose

No limit



#### **Add Allotments**

ARMY ACTIVE

STATEMENTS

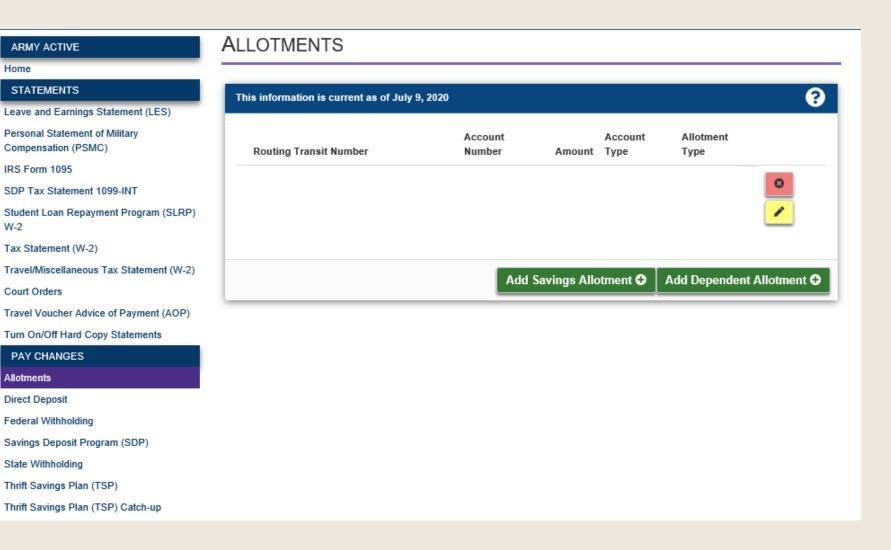
IRS Form 1095

Court Orders

Allotments Direct Deposit

W-2

Home





#### **View Allotments**

ARMY ACTIVE

STATEMENTS

IRS Form 1095

Tax Statement (W-2)

PAY CHANGES

Federal Withholding

State Withholding

Court Orders

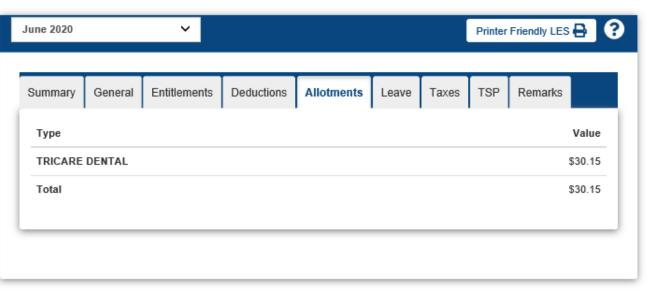
Allotments Direct Deposit

Home

W-2

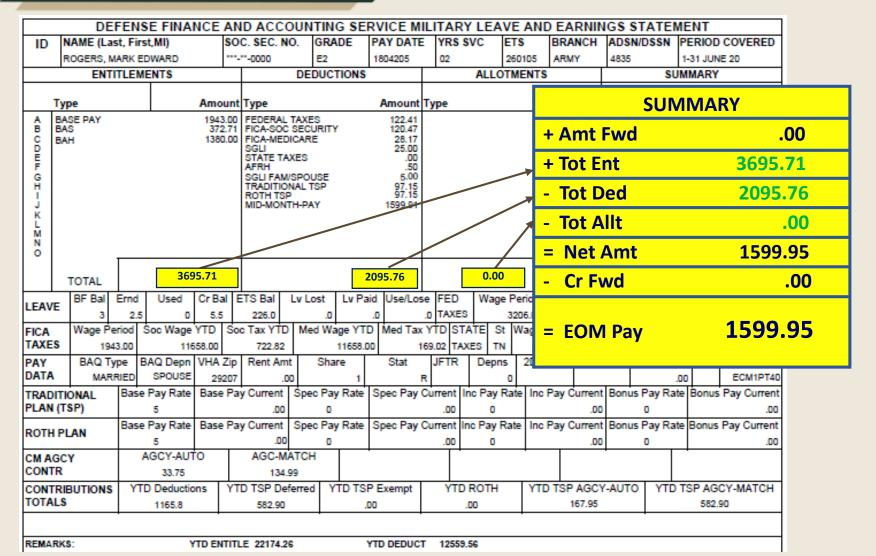


#### LEAVE AND EARNINGS STATEMENT (LES)



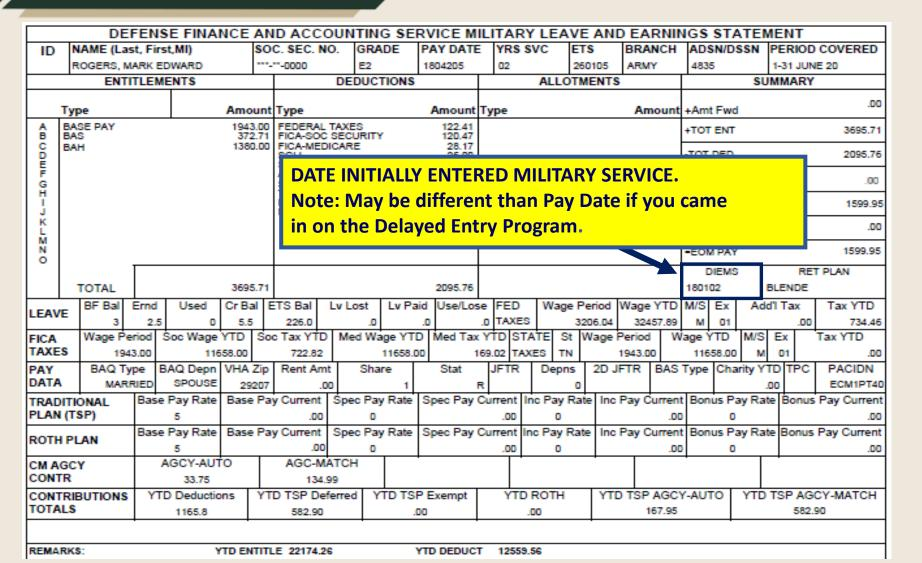


### Summary





# Date Initially Entered Military Service (DIEMS)



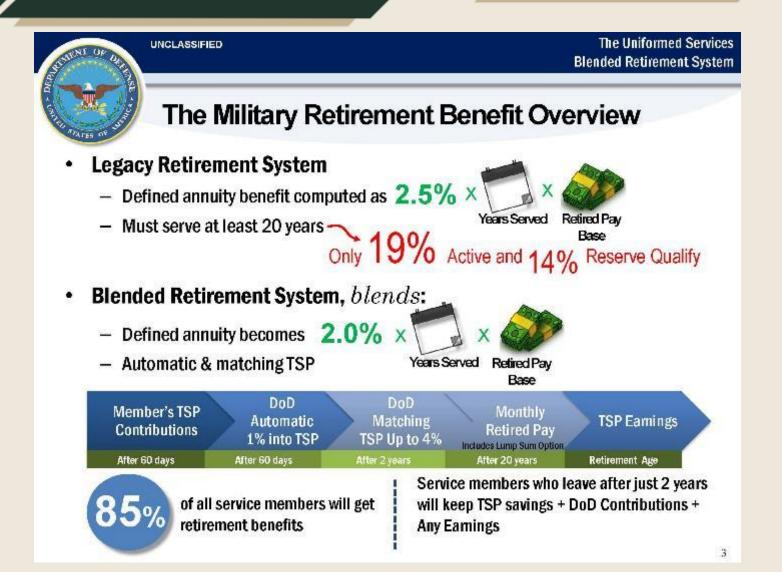


## **Retirement Plan**

|             |             | DE       | FEN         | ISE FI   | NANCE    | AN    | D ACCO                | UNTIN   | NG SE   | RVICE M                   | IILITA   | RY LE    | AVE.              | AND E              | ARNIN     | IGS S  | TATE      | MENT     |                 |
|-------------|-------------|----------|-------------|----------|----------|-------|-----------------------|---------|---------|---------------------------|----------|----------|-------------------|--------------------|-----------|--------|-----------|----------|-----------------|
| ID          | N           | AME (La  | ist, F      | rst,MI)  |          | SO    | C. SEC. NO            | ). GR   | ADE     | PAY DAT                   | E YRS    | SVC      | ETS               | BI                 | RANCH     | ADSN   | I/DSSN    | PERK     | OD COVERED      |
|             | R           | OGERS, I | MARK        | EDWARD   | )        |       | **-0000               | E2      |         | 1804205                   | 02       |          | 2601              | 105 A              | RMY       | 4835   |           | 1-31 J   | UNE 20          |
|             |             | ENT      | ITLE        | MENTS    |          |       |                       | DEDU    | CTIONS  |                           |          | ALI      | LOTME             | NTS                |           |        | S         | UMMAI    | RY              |
|             | Тур         | oe .     |             |          | Am       | ount  | Туре                  |         |         | Amount                    | Туре     |          |                   |                    | Amount    | +Amt F | wd        |          | .00             |
| AB          | BAS<br>BAS  |          |             |          | 37       |       | FEDERAL 1<br>FICA-SOC | SECURIT | TY      | 122.41<br>120.47<br>28.17 |          |          |                   |                    |           | +TOT E | NT        |          | 3695.71         |
| CDEF        | DAI         | •        |             |          |          |       | D RETII               |         | NT S    |                           |          | )        |                   |                    | ·         |        |           |          | 2095.76         |
| G           |             |          |             |          |          |       |                       |         |         |                           | •        |          | Law               | 4 20               | 40        |        | _         |          | .00             |
| H           |             |          |             |          | Note     | : IT  | you en                | terec   | tne i   | Army o                    | n or     | atter    | Jan.              | 1, 20              | 18, yc    | ou ar  | e         |          | 1599.95         |
| K           |             |          |             |          | auto     | ma    | tically e             | enrol   | led in  | the BR                    | RS. Th   | is is y  | your              | retire             | ement     | t plai | n.        |          | .00             |
| M<br>N      |             |          |             |          |          |       |                       |         |         |                           |          | ~        | ΞD                | DC                 |           | -EOM F | A         |          | 1599.95         |
|             |             |          |             |          |          |       |                       |         |         |                           |          |          | ΞD                |                    |           | DIE    | MS        | -        | RET PLAN        |
|             | 1           | TOTAL    |             |          | 369      | 5.71  |                       |         |         | 2095.76                   | 1        | ON FORME | D SERVICES BEERDE | O RETIREMENT STOTE |           | 180102 |           | BLEND    | E               |
| LEAV        | /F          | BF Bal   | Erno        | Use      | d CrB    | al E  | TS Bal I              | v Lost  | Lv Pa   | id Use/Lo                 |          |          | age Per           | riod Wa            | ge YTD    | M/S E  | x Ad      | id'i Tax | Tax YTD         |
|             |             | 3        | 2           |          | 0 5.     | _     | 226.0                 |         | 0       | .0                        | .0 TAX   |          |                   |                    | 32457.89  |        | 01        |          | 734.46          |
| FICA        |             | Wage P   |             | Soc Wa   | age YTD  | 1     | Tax YTD               | Med W   | _       | D Med Ta                  |          | - 1      | - 1               | _                  | - 1       | age ÝT | - 1       | 1 1      | Tax YTD         |
|             | :5          |          | 43.00       | BAQ De   | 11658.00 |       | 722.82<br>Rent Amt    |         | 11658.0 | Stat                      | 169.02 T |          | TN                | 194<br>2D JFTF     | 3.00      | 11658  |           | 01       | .00<br>C PACIDN |
| PAY<br>DATA | .           | BAQT     | ype<br>RIFD | SPOU     |          | 9207  | Rent Amt              |         | iare    | Stat                      | R        | Del      | pns :             | 2D JFTF            | BAS       | Type C | Charity Y | .00      | ECM1PT40        |
|             | _           | ONAL     |             | se Pay R |          |       |                       |         | av Rate | Snec Pay                  |          | line Pa  | v Rate            | Inc Par            | v Current | Bonus  | Pav Ra    |          | us Pay Current  |
| PLAN        |             |          |             | 5        |          |       | .00                   | 0       | -       | opco i ay                 | .00      | 1        | 0                 |                    | .00.      | 201101 | 0         |          | .00             |
|             | <del></del> |          | Bas         | se Pay R | ate Bas  | e Pay |                       | Spec Pa | ay Rate | Spec Pay                  |          |          | y Rate            | Inc Pay            |           | Bonus  | Pay Ra    | ate Bon  | us Pay Current  |
| ROTI        | 1 PL        | AN       |             | 5        |          |       | .00                   |         | o .     |                           | .00      | i        | 0                 | '                  | .00       |        | 0         |          | .00             |
| CM A        |             | Y        | $\top$      | AGCY-    | AUTO     | Т     | AGC-MA                | TCH     |         | •                         |          | '        |                   | ·                  |           | •      |           |          |                 |
| CON         | TR          |          |             | 33.7     | 75       |       | 134.9                 | 9       |         |                           |          |          |                   |                    |           |        |           |          |                 |
|             |             | BUTIONS  | Y           | TD Dedu  | uctions  | YTI   | D TSP Defe            | erred   | YTD TS  | P Exempt                  | YT       | D ROT    | н                 | YTD T              | SP AGCY   | -AUTO  | ) YTE     | TSP A    | GCY-MATCH       |
| TOTA        | ALS         |          | $\perp$     | 1165.    | 8        |       | 582.90                |         | اد      | 00                        |          | .00      |                   |                    | 167.95    |        |           | 5        | 32.90           |
|             |             |          |             |          |          |       |                       |         |         |                           |          |          |                   |                    |           |        |           |          |                 |
| REMA        | RKS         | i:       |             |          | YTD E    | NTITL | E 22174.26            |         | ,       | YTD DEDUC                 | T 125    | 59.56    |                   |                    |           |        |           |          |                 |
|             |             |          |             |          |          |       |                       |         |         |                           |          |          |                   |                    |           |        |           |          | <u> </u>        |



#### "Before and After"



57

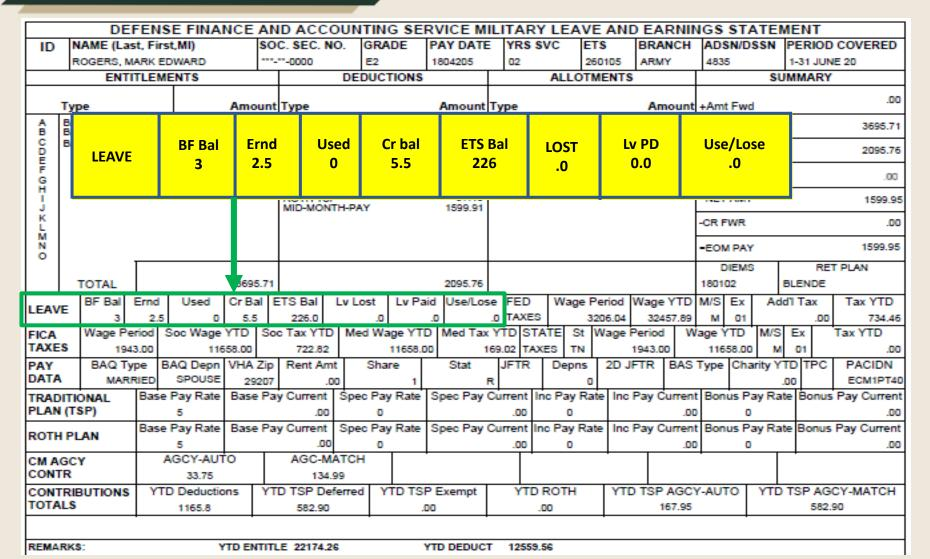


# Leave



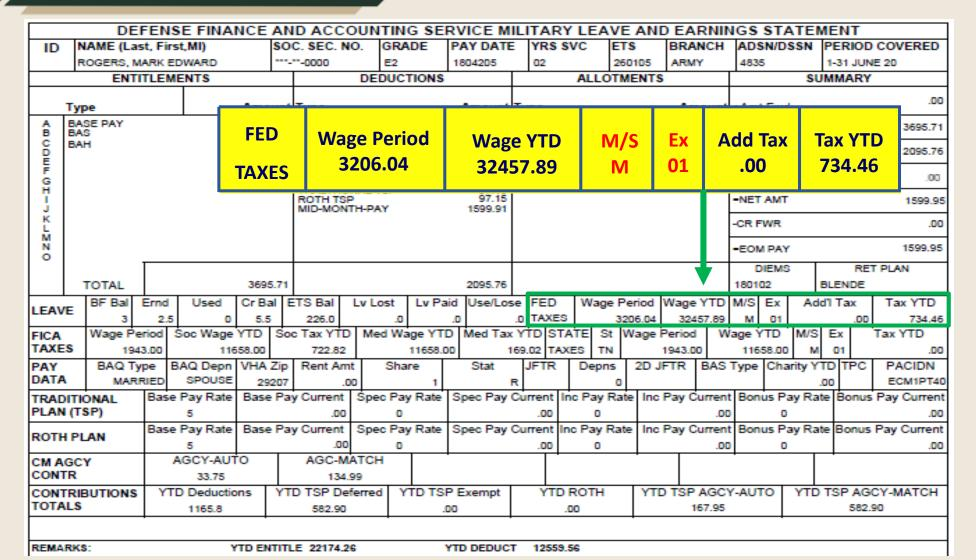


#### **Leave Info**





#### **Federal Taxes**





# **Federal Withholding**

myPay 🞾

ARMY ACTIVE

STATEMENTS

Compensation (PSMC)

Tax Statement (W-2)

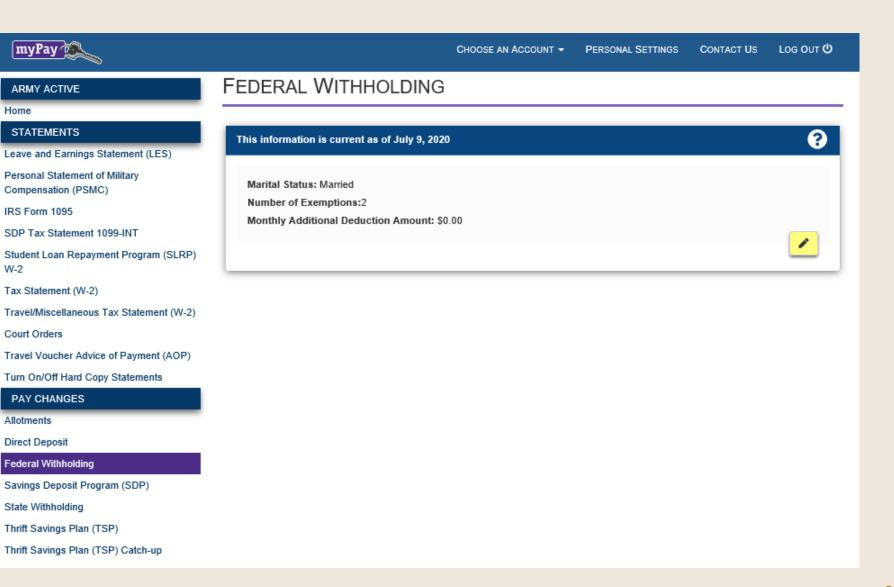
PAY CHANGES

State Withholding

Court Orders

Allotments Direct Deposit Federal Withholding

IRS Form 1095





# **Social Security and Medicare**

|                  | DEF              | ENS      | E FINAI           | ICE A           | ND ACC                       | DUNTI   | NG SE        | RVICE M                   | ILITA          | RY LEA  | VE AN    | ID EAF   | SMING    | GS STA         | TEM    | IENT          |                    |
|------------------|------------------|----------|-------------------|-----------------|------------------------------|---------|--------------|---------------------------|----------------|---------|----------|----------|----------|----------------|--------|---------------|--------------------|
| ID               | NAME (Last       | t, First | ,MI)              | S               | DC. SEC. N                   | O. GF   | RADE         | PAY DATE                  | YR!            | s svc   | ETS      | BRAN     | ICH /    | ADSN/DS        | SSN    | PERIOD        | COVERED            |
|                  | ROGERS, MA       | ARK ED   | WARD              |                 | *-**-0000                    | E2      | 2            | 1804205                   | 02             |         | 260105   | ARMY     | r        | 4835           |        | 1-31 JUN      | E 20               |
|                  | ENTIT            | LEME     | NTS               |                 |                              | DEDU    | CTIONS       |                           |                | ALLO    | DTMENT   | S        |          |                | SU     | MMARY         |                    |
|                  | Туре             |          |                   | Amour           | t Type                       |         |              | Amount                    | Туре           |         |          | Ame      | ount +   | Amt Fwd        |        |               | .00                |
| AB               | BASE PAY<br>BAS  |          |                   | 1943.0<br>372.7 | 1 FICA-SOC                   | SECURI  | TY           | 122.41<br>120.47          |                |         |          |          | +        | TOT ENT        |        |               | 3695.71            |
| C<br>D<br>E<br>F | BAH              |          |                   | 1380.0          | FICA-MED<br>SGLI<br>STATE TA |         |              | 28.17<br>25.00<br>.00     |                |         |          |          | -1       | TOT DED        |        |               | 2095.76            |
| F<br>G<br>H      |                  |          |                   |                 | AFRH<br>SGLI FAM<br>TRADITIO |         |              | .50<br>5.00               |                |         |          |          | -1       | TOT ALMT       |        |               | .00                |
| J                |                  |          |                   |                 | ROTH TSF<br>MID-MONT         |         |              | 97.15<br>97.15<br>1599.91 |                |         |          |          | -        | NET AMT        |        |               | 1599.95            |
| L<br>M           |                  |          | •-                | 1               | 1.                           | 1       |              |                           |                |         |          |          | -0       | CR FWR         |        |               | .00                |
| N<br>O           | Social           | Sec      | urity             | / Me            | dicare                       |         |              |                           |                |         |          |          | -        | EOM PAY        |        |               | 1599.95            |
|                  | TOTAL            |          | $\blacksquare$    | 3695.7          | 1                            |         |              | 2095.76                   |                |         |          |          | 1        | DIEMS<br>80102 | - 1    | RET<br>BLENDE | T PLAN             |
| LEAV             | F BF Bal B       | rnd      | Us ed             | Cr Bal          | ETS Bal                      | Lv Lost | Lv Pa        | id Use/Los                |                |         | e Period | Wage '   | YTD M    | M/S Ex         | Add    | il Tax        | Tax YTD            |
|                  | 3                | 2.5      | 0                 | 5.5             | 226.0                        |         | 0            | .0                        | .D TAX         |         | 3206.04  |          | 7.89     | M 01           |        | .00           | 734.46             |
| FICA             | Wage Per         | - 1      | oc Wage           | - 1             | oc Tax YTD                   | Med V   | _            | D Med Tax                 |                | - 1     | 1 -      |          | Ι,       | ge YTD         |        | Ex            | Tax YTD            |
| 4                |                  |          |                   | 58.00           | 722.82                       |         | 11658.0      |                           | 169.02         |         |          | 1943.00  |          | 11658.00       | M      | 01            | .00                |
| DATA             | BAQ Typ<br>MARR  |          | AQ Depn<br>SPOUSE | VHA ZIJ<br>2920 | 1                            | 0       | nare<br>1    |                           | JFTF<br>R      |         | 0        |          |          | ype Cha        | .0     | 00            | PACIDN<br>ECM1PT40 |
| 1                | ITIONAL<br>(TSP) | Base F   | Pay Rate          | Base P          | ay Current<br>.00            |         | ay Rate<br>0 | Spec Pay                  | Current<br>.00 | 1 -     | Rate Inc | c Pay Cu | irrent ( | Bonus Pa<br>0  | y Rate | e Bonus       | Pay Current<br>.00 |
| ROTH             | PLAN             | Base F   | ay Rate           | Base P          | ay Current                   | Spec P  | ay Rate      | Spec Pay                  | Current        | Inc Pay | Rate Inc | c Pay Cu | irrent ( | Bonus Pa       | y Rate | e Bonus       | Pay Current        |
|                  |                  |          | 5                 |                 | .00                          |         | 0            |                           | .00            | 0       |          |          | .00      | 0              |        |               | .00                |
| CONT             |                  | A        | GCY-AUŤ<br>33.75  | 0               | AGC-M/<br>134.9              |         |              |                           |                |         |          |          |          |                |        |               |                    |
|                  | RIBUTIONS        | YTD      | Deductio          | ns Y            | TD TSP Def                   | erred   | YTD TS       | P Exempt                  | Ý              | TD ROTH | YT       | D TSP /  | AGCY-    | AUTO           | YTD:   | TSP AG        | CY-MATCH           |
| TOTA             | LS               |          | 1165.8            |                 | 582.90                       | $\perp$ | J            | 00                        |                | .00.    |          | 16       | 7.95     |                |        | 582.9         | 90                 |
|                  |                  |          |                   |                 |                              |         |              |                           |                |         |          |          |          |                |        |               |                    |
| REMA             | RKS:             |          | Y                 | TD ENTI         | TLE 22174.2                  | S       | ,            | YTD DEDUC                 | T 125          | 59.56   |          |          |          |                |        |               |                    |
| •                |                  |          |                   |                 |                              |         |              |                           |                |         |          |          |          |                |        |               |                    |



### **State Tax**

|  | DEF                | ENS         | E FINAI       | ICE A            | ND ACC                                  | OUNT              | ING SE   | RVICE M                       | ILITA | ARY I  | LEAVE    | AND     | EARNIN              | IGS ST          | ATEN   | IENT          |                    |
|--|--------------------|-------------|---------------|------------------|---|-------------------|----------|-------------------------------|-------|--------|----------|---------|---------------------|-----------------|--|---------------|--------------------|
| ID   | NAME (Las          | t, First    | t,MI)         | S                | DC. SEC. I                              | 1O. G             | GRADE    | PAY DATE                      | E YF  | RS SV  | C ETS    | S E     | BRANCH              | ADSN/D          | SSN  | PERIOD        | COVERED            |
|  | ROGERS, MA         | ARK ED      | WARD          |                  | 0000                                    | E                 | E2       | 1804205                       | 02    | 2      | 260      | 105 /   | ARMY                | 4835            |  | 1-31 JUN      | E 20               |
|  | ENTI               | TLEME       | NTS           |                  |   | DED               | UCTIONS  | •                             |       | ı      | ALLOTM   | ENTS    |                     |                 | SU   | MMARY         |                    |
|  | Туре               |             |               | Amoun            | t Type                                  |                   |          | Amount                        | Туре  |        |          |         | Amount              | +Amt Fwo        | d  |               | .00                |
| AB   | BASE PAY<br>BAS    |             |               | 1943.00<br>372.7 | FICA-SO                                 | C SECUE           | RITY     | 122.41<br>120.47              |       |        |          |         |                     | +TOT ENT        |  |               | 3695.71            |
| CDEF   | BAH                |             |               | 1380.0           | SGLI<br>STATE T                         |                   |          | 28.17<br>25.00<br>.00         |       |        |          |         |                     | -TOT DED        |  |               | 2095.76            |
| G<br>H<br>I  |                    |             |               |                  | AFRH<br>SGLI FAN<br>TRADITIO<br>ROTH TS | NSPOUS<br>DNAL TS | P        | .50<br>5.00<br>97.15<br>97.15 |       |        |          |         | tate Ta             |                 |  | _             | 1599.95            |
| K  |                    |             |               |                  | MID-MON                                 | ITH-PAY           | ,        | 1599.91                       |       | St     | tate Yo  | ou Cla  | aim for             | With            | hold   | ing           | .00                |
| M<br>N<br>O  | _                  |             |               |                  |   |                   |          |                               |       | N      | Marita   | I Stat  | us and              | Exem            | ptio   | ns            | 1599.95            |
|  | TOTAL              |             |               | 3695.7           | 1                                       |                   |          | 2095.76                       |       |        |          |         |                     | DIEMS<br>180102 |  | RET<br>BLENDE | T PLAN             |
| LEAV   | E BF Bal           | Ernd<br>2.5 | Used<br>0     | Cr Bal<br>5.5    | ETS Bal<br>226.0                        | Lv Los            | st LvP   | aid Use/Lo                    | se FE |        |          | eriod W | age YTD<br>32457.89 | M/S Ex          | Add  | Tax<br>.00    | Tax YTD<br>734.46  |
| FICA   | Wage Per           |             | oc Wage       |                  | oc Tax YTI                              | Med               | Wage Y1  |                               |       |        |          | Vage Pe |                     | age YTD         | M/S  |               | Tax YTD            |
| TAXE   |                    |             |               | 58.00            | 722.82                                  | 1                 | 11658.   | I .                           |       | TAXES  |          |         | 43.00               | 11658.00        |  | 01            | .00                |
| PAY  | BAQ Tyr            | pe B/       | AQ Depn       | VHA Zip          | Rent An                                 | nt S              | Share    | Stat                          | JF1   | R I    | Depns    | 2D JFT  | R BAS               | Type Cha        | arity Y1   | D TPC         | PACIDN             |
| DATA   | MARR               | IED         | SPOUSE        | 2920             | 7 .                                     | 00                | 1        |                               | R     |        | 0        |         |                     |                 |  | 00            | ECM1PT40           |
| 1  | ITIONAL<br>I (TSP) | Base        | Pay Rate<br>5 | Base P           | ay Current                              | 1 '               | Pay Rate | Spec Pay                      |       | nt Inc | Pay Rate | Inc Pa  | ay Current          | 1               | -  | e Bonus       | Pay Current<br>.00 |
| ROTH PLAN Base Pay Rate Base Pay Current Spec Pay Rate Spec Pay Current Inc Pay Rate Inc Pay |                    |             |               |                  |   |                   |          |                               |       | •      | 1        | -       | e Bonus             | -               |  |               |                    |
|  | 221                |             | 5<br>GCY-AUT  | 0 1              | AGC-N                                   |                   | 0        |                               | .0    | 00     | 0        |         | .00                 | 0               | <del>'                                    </del> |               | .00                |
| CONT   |                    |             | 33.75         |                  | 134                                     |                   |          |                               |       |        |          |         |                     |                 |  |               |                    |
|  | RIBUTIONS          | YTD         | ) Deductio    | ns Y             | TD TSP D                                | eferred           | YTD TS   | P Exempt                      | )     | TD R   | ОТН      | YTD     | TSP AGCY            | /-AUTO          | YTD  |               | CY-MATCH           |
| TOTA   | LS                 |             | 1165.8        |                  | 582.90                                  | )                 |          | .00                           |       | .00    | 1        |         | 167.95              |                 |  | 582.          | 90                 |
|  |                    |             |               |                  |   |                   |          | WED DED.::                    |       |        |          |         |                     |                 |  |               |                    |
| REMA   | KKS:               |             | Y             | ID ENTI          | LE 22174.                               | 26                |          | YTD DEDUC                     | 1 12  | 559.56 |          |         |                     |                 |  |               |                    |



# **State Withholding**

#### ARMY ACTIVE

Home

#### STATEMENTS

Leave and Earnings Statement (LES)

Personal Statement of Military Compensation (PSMC)

IRS Form 1095

SDP Tax Statement 1099-INT

Student Loan Repayment Program (SLRP) W-2

Tax Statement (W-2)

Travel/Miscellaneous Tax Statement (W-2)

Court Orders

Travel Voucher Advice of Payment (AOP)

Turn On/Off Hard Copy Statements

#### PAY CHANGES

Allotments

Direct Deposit

Federal Withholding

Savings Deposit Program (SDP)

#### State Withholding

Thrift Savings Plan (TSP)

Thrift Savings Plan (TSP) Catch-up

#### STATE WITHHOLDING

This information is current as of July 9, 2020



At this time, the state of Texas has no State Income Tax.



### **Additional Info**

| ID NAME (Last, First,MI) SOC. SEC. NO. GRADE PAY DATE YRS SVC ETS BRANCH ADSN/DSSN PERIOD CO ROGERS, MARK EDWARD ""-"-0000 E2 1804205 02 260105 ARMY 4835 1-31 JUNE 2 ENTITLEMENTS DEDUCTIONS ALLOTMENTS SUMMARY |                   |  |  |  |  |  |  |  |  |  |  |  |
|--|-------------------|--|--|--|--|--|--|--|--|--|--|--|
| ENTITLEMENTS DEDUCTIONS ALLOTMENTS SUMMARY   | 20                |  |  |  |  |  |  |  |  |  |  |  |
|  |                   |  |  |  |  |  |  |  |  |  |  |  |
|  |                   |  |  |  |  |  |  |  |  |  |  |  |
| Type Amount Type Amount Type Amount +Amt Fwd   | .00               |  |  |  |  |  |  |  |  |  |  |  |
| A BASE PAY 1943.00 FEDERAL TAXES 122.41 B BAS 372.71 FICA-SOC SECURITY 120.47 +TOT ENT   | 3695.71           |  |  |  |  |  |  |  |  |  |  |  |
| C BAH 1380.00 FICA-MEDICARE 28.17 SGLI 25.00 E STATE TAXES .00 AFRH .50  | 2095.76           |  |  |  |  |  |  |  |  |  |  |  |
| G SGLI FAM/SPOUSE 5.00   | .00               |  |  |  |  |  |  |  |  |  |  |  |
| I ROTH TSP 97.15<br>J MID-MONTH-PAY 1599.91  | 1599.95           |  |  |  |  |  |  |  |  |  |  |  |
| -CR FWR  |                   |  |  |  |  |  |  |  |  |  |  |  |
| N O =EOM PAY   | 1599.95           |  |  |  |  |  |  |  |  |  |  |  |
| TEAVE 3 2.5 0 5.5 226 .0 .0 .0 TAXES 3206.04 32457.89 M 01 .00   | Tax YTD<br>734.46 |  |  |  |  |  |  |  |  |  |  |  |
| FICA Wage Period Soc Wage YTD Soc T X YTD Med Wage YTD Med Tax YTL STATE St Wage Period Wage YTD M/S Ex Ta  TAXES 1943 11658.00 722.82 11658.00 169.02 TAXES TN 1943.00 11658.05 M 01                            | x YTD<br>.00      |  |  |  |  |  |  |  |  |  |  |  |
|  | PACIDN            |  |  |  |  |  |  |  |  |  |  |  |
|  | ECM1PT40          |  |  |  |  |  |  |  |  |  |  |  |
| TRADITIONAL Base Pay Rate Base Pay Current Spec Pay Rate Spec Pay Current Inc Pay Rate Inc Pay Current Bonus Pay Rate Bonus Pa   | ay Current        |  |  |  |  |  |  |  |  |  |  |  |
| PLAN (TSP) 5 .00 0 .00 0 .00 0   | .00               |  |  |  |  |  |  |  |  |  |  |  |
| ROTH PLAN  Base Pay Rate Base Pay Current Spec Pay Rate Spec Pay Current Inc Pay Rate Inc Pay Current Bonus Pay Rate Bonus Pa  | ay Current        |  |  |  |  |  |  |  |  |  |  |  |
| 5 .00 0 .00 0 .00 0  | .00               |  |  |  |  |  |  |  |  |  |  |  |
| CM AGCY AGCY-AUTO AGC-MATCH CONTR 33.75 134.99   |                   |  |  |  |  |  |  |  |  |  |  |  |
| CONTRIBUTIONS YTD Deductions YTD TSP Deferred YTD TSP Exempt YTD ROTH YTD TSP AGCY-AUTO YTD TSP AGCY   | -MATCH            |  |  |  |  |  |  |  |  |  |  |  |
| TOTALS 1165.8 582.90 .00 .00 167.95 582.90   |                   |  |  |  |  |  |  |  |  |  |  |  |
|  |                   |  |  |  |  |  |  |  |  |  |  |  |
| REMARKS: YTD ENTITLE 22174.26 YTD DEDUCT 12559.56  |                   |  |  |  |  |  |  |  |  |  |  |  |



# Thrift Savings Plan (TSP) Info

|             |         | DEFE     | NSE FINA          | NCE AN            | ID ACCO               | UNTIN         | G SE  | RVICE MI        | LITAF   | RY LEAV    | E AND    | EARNIN            | IGS STATE                            | MENT      |          |
|-------------|---------|----------|-------------------|-------------------|-----------------------|---------------|-------|-----------------|---------|------------|----------|-------------------|--------------------------------------|-----------|----------|
| ID          | NAM     | E (Last, | First,MI)         | so                | C. SEC. NO            | O. GRA        | DE    | PAY DATE        | YRS     | SVC E      | rs       | BRANCH            | ADSN/DSSN                            | PERIOD    | COVERED  |
|             | ROGE    | ERS, MAR | K EDWARD          |                   | 0000                  | E2            |       | 1804205         | 02      | 26         | 50105    | ARMY              | 4835                                 | 1-31 JUN  | E 20     |
|             |         | ENTITL   | EMENTS            |                   |                       | DEDUCT        | TIONS |                 |         | ALLOTI     | MENTS    |                   | S                                    | UMMARY    |          |
|             | Type    |          |                   | Amount            | Type                  |               |       | Amount          | Type    |            |          | Amount            | +Amt Fwd                             |           | .00      |
| A           | BASE P  | AY       |                   | 1943.00           | FEDERAL               | TAXES         |       | 122.41          | 71      |            |          |                   | +TOT ENT                             |           | 3695.71  |
| B           | BAS     |          |                   | 372.71<br>1380.00 | FICA-SOC<br>FICA-MEDI |               |       | 120.47<br>28.17 |         |            |          |                   | 7101 EN1                             |           | 0050.71  |
| A B C D E F | Drui -  |          |                   |                   | SGLI<br>STATE TAX     |               |       | 25.00           |         |            |          |                   | -TOT DED                             |           | 2095.76  |
| F<br>G<br>H | TS      | SP INFO  | O: - BASI         | ΡΑΥ ΡΙ            | FRCENTA               | GF ANI        | D CU  | RRENT A         | MOU     | NT         |          |                   |                                      |           | .00      |
|             |         |          |                   |                   |                       |               |       | CURREN'         |         |            |          |                   |                                      |           | 1599.95  |
| K           |         |          |                   |                   |                       |               |       | ND CURRI        |         |            |          |                   |                                      |           | .00      |
| M           |         |          |                   |                   |                       |               |       | CURRENT         |         |            |          |                   |                                      |           | 1599.95  |
| 6           |         |          |                   |                   |                       |               | IND ( | CORREINI        | AIVIC   | ONI        |          |                   | 写RK?                                 | 5         |          |
|             |         |          | - SER\            | ICE CO            | NTRIBU'               | TIONS         |       |                 |         |            |          | UNIF              | ORMED SERVICES BLENDED RETIREMENT SY | STEM      | AN       |
| <u> </u>    | Щ       |          | - YEAI            | R TO DA           | TE DEDU               | <b>JCTION</b> | S     |                 |         |            |          |                   |                                      |           | ax YTD   |
| LEAV        | /E      |          | - AMC             | DUNT D            | EFERRE                | FROM          | ΙΤΔΧ  | FS              |         |            |          |                   |                                      |           | 734.46   |
| FICA        | _       |          |                   |                   | XEMPT F               |               |       |                 |         |            |          |                   |                                      |           | YTD      |
| TAXE        |         |          | - AIVIC           | JUNI E            | ACIVIP I F            | -KOIVI I      | ANES  | )               |         |            |          |                   |                                      |           | .00      |
| PAY         |         | AQ Type  | BAQ Depn          | VHA Zip           | Rent Amt              | Shar          | re T  | Stat            | JFTR    | Depns      | 2D JF    | TR BAS            | Type Charity Y                       | TD TPC    | PACIDN   |
| DATA        | ١.      | MARRIE   | -                 | 29207             | .00                   | -             | 1/    | F               | •       | 0          |          |                   |                                      | .00       | ECM1PT40 |
|             | DITIONA | NL B     | -                 | Base Pa           | -                     |               | Rate  | Spec Pay (      |         | _          | te Inc F | -                 | Bonus Pay Ra                         | te Bonus  |          |
| PLAN        | I (TSP) |          | 5                 |                   | .00                   | 0             |       |                 | .00     | 0          |          | .00               |                                      |           | .00      |
| ROTH        | I PLAN  | P        | ase Pay Rate<br>5 | Base Pa           | y Current<br>.00      | Spec Pay      | Rate  | Spec Pay (      | orrent. | inc Pay Ra | te Inc F | ay Current<br>.00 | Bonus Pay Ra                         | ite Bonus | .00      |
| СМА         | CCV     |          | AGCY-AU           | 0                 | AGC-MA                |               |       |                 | - 1     | U          |          |                   | , ·                                  |           | .00      |
| CON         |         |          | 33.75             |                   | 134.9                 |               |       |                 |         |            |          |                   |                                      |           |          |
| CON         | TRIBUTI | IONS     | YTD Deduction     | ns YT             | D TSP Def             | erred Y       | TD TS | P Exempt        | ΥT      | D ROTH     | YTD      | TSP AGC           | Y-AUTO YTE                           | TSP AG    | CY-MATCH |
| TOTA        | LS      |          | 1165.8            |                   | 582.90                |               |       | 00              |         | .00        |          | 167.95            |                                      | 582.      | 90       |
|             |         | •        |                   |                   |                       | •             |       | •               |         |            |          |                   |                                      |           |          |
| REMA        | RKS:    |          | 1                 | TD ENTIT          | LE 22174.26           | :             |       | YTD DEDUCT      | 1255    | 9.56       |          |                   |                                      |           |          |
| 1           |         |          |                   |                   |                       |               |       |                 |         |            |          |                   |                                      |           |          |



# **Thrift Savings Plan (TSP)**

myPay 📆

ARMY ACTIVE

STATEMENTS

IRS Form 1095

Tax Statement (W-2)

PAY CHANGES

Federal Withholding

State Withholding Thrift Savings Plan (TSP)

Court Orders

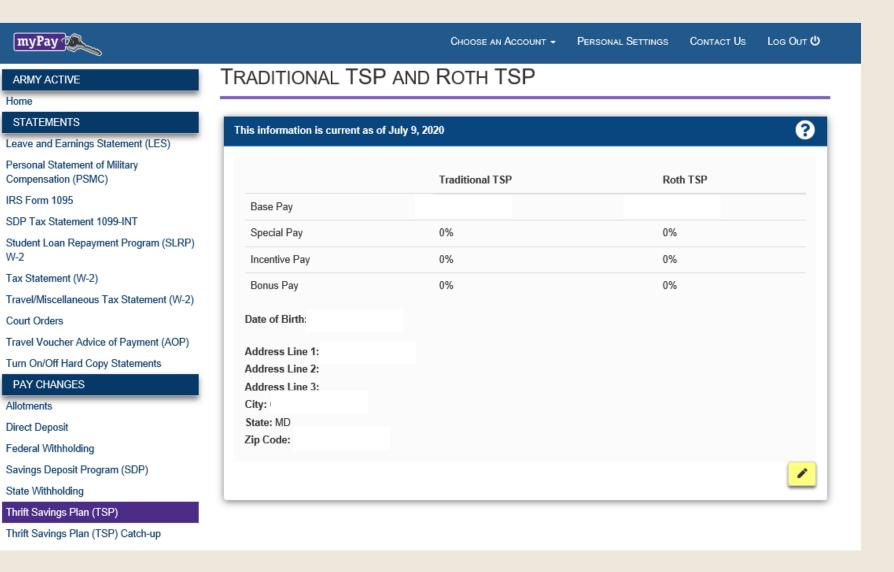
Allotments

Direct Deposit

Personal Statement of Military Compensation (PSMC)

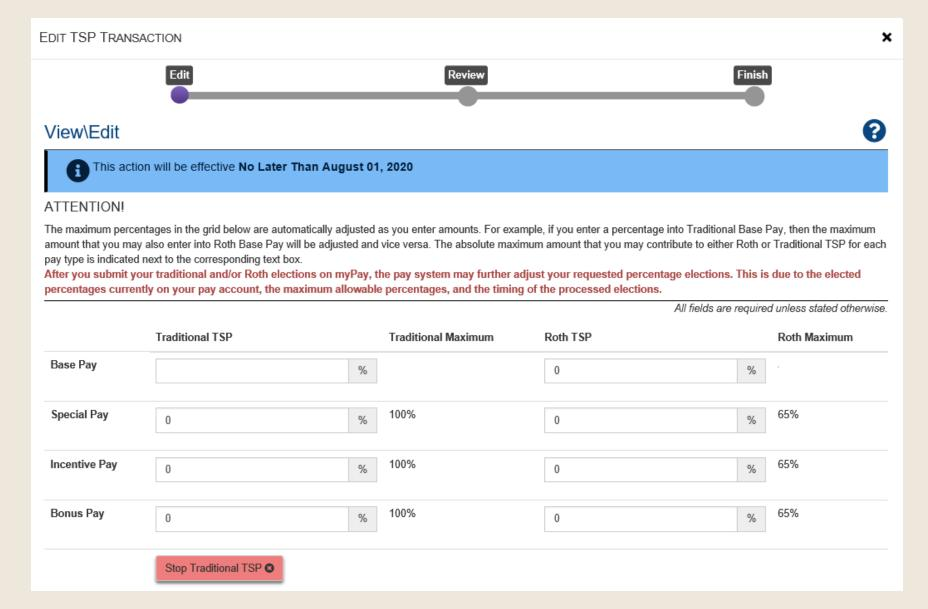
SDP Tax Statement 1099-INT

Home





### **TSP Contribution Election**





## **TSP DOB and Address**

| Date of Birth  |   |                 |
|--|---|-----------------|
| 2000-04-17   |   |                 |
| 2000 ✔ April ✔   |   |                 |
| SunMonTueWedThuFriSat  |   |                 |
| 1  |   |                 |
| 2 3 4 5 6 7 8<br>9 10 11 12 13 1415                                  |   |                 |
| 16 17 18 19 20 2122  |   |                 |
| 23 24 25 26 27 2829  |   |                 |
| 30   |   |                 |
|  |   |                 |
| TSP Address  |   |                 |
| Domestic Address   |   | Foreign Address |
|  |   |                 |
| Address Line 1   |   |                 |
| 123 Lane   |   |                 |
| Address Line 2   |   |                 |
|  |   |                 |
| Address Line 3   |   |                 |
|  |   |                 |
| Zip (City and State will autopopulate based on your Zip code entry.) |   | Options         |
| 12345  | - |                 |
| City   |   |                 |
| SCHENECTADY  |   |                 |
| State  |   |                 |
| NY   |   |                 |
|  |   |                 |
|  |   |                 |
|  |   | Reset Continue  |
|  |   |                 |



### Remarks

|  |       | DE        | FENS      | E FINA     | NCE         | AND A                | COU               | NTING    | SEI     | RVICE M               | LITAI  | RY LEA    | VE A     | ND E/  | ARNII  | NGS    | ST/   | ATEN | MENT     |         |     |
|--|-------|-----------|-----------|------------|-------------|----------------------|-------------------|----------|---------|-----------------------|--------|-----------|----------|--------|--------|--------|-------|------|----------|---------|-----|
| ID   | N     | IAME (La  | st, First | ,MI)       |             | SOC. SE              | . NO.             | GRAD     | E       | PAY DATE              | YRS    | SVC       | ETS      | BRA    | ANCH   | AD:    | SN/D  | SSN  | PERIOD   | COVERED | ,   |
|  | R     | ROGERS, N | MARK ED   | WARD       |             | ***-**-0000          |                   | E2       |         | 1804205               | 02     |           | 260105   | ARM    | MΥ     | 483    | 5     |      | 1-31 JUN | IE 20   |     |
|  |       | ENT       | ITLEME    | NTS        |             |                      | DI                | EDUCTION | ONS     |                       |        | ALLO      | TMEN     | TS     |        |        |       | SU   | MMARY    |         |     |
|  | Тур   | ре        |           |            | Amou        | ınt Type             |                   |          |         | Amount                | Туре   |           |          | Aı     | mount  | +Am    | t Fwd | i    |          | .0      | 0   |
| A<br>B   | BAS   |           |           |            | 1943<br>372 | 71 FICA-             | RAL TAX           | CURITY   |         | 122.41<br>120.47      |        |           |          |        |        | +TOT   | ENT   |      |          | 3695.7  | 1   |
| C<br>D<br>E<br>F   | BAI   | Н         |           |            | 1380        | SGLI                 | MEDICA<br>E TAXES |          |         | 28.17<br>25.00<br>.00 |        |           |          |        |        | -тот   | DED   |      |          | 2093.2  | 6   |
| F<br>G<br>H  |       |           |           |            |             | AFRH<br>TRAD<br>ROTH | TIONAL            | TSP      |         | .50<br>97.15<br>97.15 |        |           |          |        |        | -тот   | ALM   | г    |          | .00     | b   |
| J  |       |           |           |            |             |                      | IONTH-F           | PAY      |         | 1602.41               |        |           |          |        |        | =NET   | ГАМТ  |      |          | 1602.4  | 15  |
| L<br>M   |       |           |           |            |             |                      |                   |          |         |                       |        |           |          |        |        | -CR F  | FWR   |      |          | .0.     | 0   |
| N  |       |           |           |            |             |                      |                   |          |         |                       |        |           |          |        |        | =EOI   | M PAY | 1    |          | 1602.4  | 5   |
|  |       |           |           |            |             |                      |                   |          |         |                       |        |           |          |        |        |        | DIEMS | 5    | RE       | T PLAN  |     |
|  | '     | TOTAL     | Ι.        |            | 3695        | .71                  |                   |          |         | 2093.26               |        |           |          |        |        | 1801   | 02    | .    | BLENDE   |         |     |
| LEAV   | /F    | BF Bal    | Emd       | Used       | Cr Ba       | ETS Ba               | l Lv              | Lost L   | v Pa    | id Use/Los            | e FED  | ) Wag     | e Period | d Wag  | e YTD  | M/S    | Ex    | Ad   | d'I Tax  | Tax YTD | ٦   |
| LLA  |       | 3         | 2.5       | D          |             | - 6                  | •                 | Char     |         |                       | / D-   | Cl        |          |        | 457.89 | M      | 01    |      | .00      | 734.4   | 6   |
| FICA   |       | Wage Pe   |           | Kem        | nark        | s Seci               | ion:              | Star     | ts /    | <b>Stops</b>          | / Pa   | y Cna     | nges     |        | -   -  | /age \ |       | M/S  | Ex       | Tax YTD |     |
| TAXES 1943.00 Year to Date Entitlements / General Notices 3.00 11658.00 M 01 |       |           |           |            |             |                      |                   |          |         |                       | .0     | 0         |          |        |        |        |       |      |          |         |     |
|  |       |           |           |            |             |                      |                   |          | arity Y | TDTPC                 | PACIDN |           |          |        |        |        |       |      |          |         |     |
| DATA   | Α     | MAR       | RIED      |            | 292         |                      | .00               |          | -       |                       | -      | , 1       | ٧,       |        |        |        |       |      | .00      | ECM1PT4 | _   |
|  |       | ONAL      | Base      | Pay Rate   | Base        | Pay Curre            | 1 .               |          | Rate    | Spec Pay (            |        |           | Rate In  | nc Pay |        | 1      |       | -    | te Bonus | -       | - 1 |
| PLAN   | A (15 | SP)       |           | 5          |             |                      | .00               | 0        |         |                       | .00    |           |          |        | .00    | )      | 0     |      |          | .0.     | 0   |
|  |       |           | Dane      | David Data | Dane        | Dan. C               |                   | Davi F   | and a   | Onne David            |        | In a Davi | Doto II  | Dav.   |        | LI Dan | П     | D-   | to Domin | Dav. C. | -   |

#### REMARKS:

YTD ENTITLE 22174.26

YTD DEDUCT 12559.56

IF TSP ELECTION AMT EXCEEDS NET AMT

DUE, TSP WILL NOT BE DEDUCTED.

-SPECIAL LEAVE ACCRUAL FOR COVID-19 WAS

APPROVED. SOLDIERS MAY CARRY OVER THEIR

EXCESS LEAVE UP TO 120 DAYS AT THE END OF

FY2020. ALL EXCESS LEAVE MUST BE USED BY THE

END OF FY2023 OR IT WILL BE LOST.

-WANT TO GIVE SOMEONE VIEW ACCESS TO YOUR

PAY? GO TO THE MYPAY WEBSITE, MAIN MENU, AND

PERSONAL SETTINGS PAGE FOR DETAILS.

MEMBER'S SGLI COVERAGE AMOUNT IS \$400,000

BANK USAA FEDERAL SAVINGS BANK

WWW.DFAS.MIL



# **Tax Statement (W-2)**

| 2019 × 2019 W-2            |  |                 |              |                     | ~  |                    | Printer Friendly W-2 🖨 🔞          |  |  |  |
|----------------------------|--|-----------------|--------------|---------------------|--|--------------------|-----------------------------------|--|--|--|
|                            |  |                 |              |                     |  |                    |                                   |  |  |  |
| a. Emple                   | oyee's Social Security Number                      | r               |              |                     | OMB No. 1545-0008                                  |                    |                                   |  |  |  |
| D. Emplo<br>EIN)<br>35-999 | oyer's identification Number                       | d. Control Num  | nber         |                     | 1 Wages, Tips, and other                           | compensation 2     | Federal Income Tax withheld       |  |  |  |
| . Emple                    | oyer's Name, Address, and ZIF<br>ATTN:DFASIN/JAREA | Code            |              |                     | 3 Social Security Wages                            | 4                  | Social Security Tax withheld      |  |  |  |
| 8899 E                     | AST 56TH STREET<br>APOLIS IN 46249-2410            |                 |              |                     | 5 Medicare Wages and Tip                           | 98 6               | 6 Medicare Tax withheld           |  |  |  |
|                            |  |                 |              |                     | 7 Social Security tips                             | 8                  | Allocated Tips                    |  |  |  |
| e/f. Emp                   | oloyee's Name, Address, and Z                      | IP Code         |              |                     | 9  | 10                 | Dependent Care Benefits           |  |  |  |
|                            |  |                 |              |                     | 12 See Instructions for bo                         | x 12 14            | 4 See Instructions for box 14     |  |  |  |
|                            |  |                 |              |                     |  |                    |                                   |  |  |  |
| 15 State                   | Employer's State ID Number                         | 16 State Wage   | s, Tips, etc |                     | 13 Statutory Employee<br>18 Local wages, tips, etc |                    |                                   |  |  |  |
|                            | Employer's State ID Number                         | 16 State Wage   | s, Tips, etc | 17 State Income Tax | 18 Local wages, tips, etc                          | 19 Local Income Ta | ax 20 Locality name               |  |  |  |
| Form                       | W-2 Wage   | and Tax<br>ment | 201          | 9                   | Copy 2 To be Fi                                    |                    | of the Treasury - Internal Revenu |  |  |  |
|                            |  |                 |              |                     |  |                    |                                   |  |  |  |
|                            |  |                 |              |                     |  |                    |                                   |  |  |  |
|                            |  |                 |              |                     |  |                    |                                   |  |  |  |
|                            |  |                 |              |                     |  |                    |                                   |  |  |  |

Home

#### STATEMENTS

ARMY ACTIVE

Leave and Earnings Statement (LES)

Personal Statement of Military Compensation (PSMC)

IRS Form 1095

SDP Tax Statement 1099-INT

Student Loan Repayment Program (SLRP) W-2

#### Tax Statement (W-2)

Travel/Miscellaneous Tax Statement (W-2)

Court Orders

Travel Voucher Advice of Payment (AOP)

Turn On/Off Hard Copy Statements

#### PAY CHANGES

Allotments

Direct Deposit

Federal Withholding

Savings Deposit Program (SDP)

State Withholding

Thrift Savings Plan (TSP)

Thrift Savings Plan (TSP) Catch-up



### Remember...

- Your pay is your responsibility.
- Verify that every LES is correct.
- Correct discrepancies immediately.





### **Sources Of Assistance**

- Chain of Command
- PAC or Finance Office
- Financialfrontline.org
- Army Community Service (ACS)
- Army Emergency Relief (AER)
- Legal services
- www.myPay.dfas.mil
- Military OneSource






# **Any Questions?**









### How often will you receive a detailed LES?

- a. Every six months
- b. Once a year
- c. Every two weeks
- d. Once a month

#### d. Once a month



# In what column on your LES would you find your End of Month Pay?

- a. Deductions
- b. Allotments
- c. Entitlements
- d. Summary
- d. Summary



# Which of the following is true concerning the "Pay Date" shown on your LES?

- a. It is the day on which you are paid
- b. It is the date you entered the Army for pay purposes
- c. It is the last day of your current enlistment
- d. It will always be the first day of the current month
- It is the date you entered the Army for pay purposes



# How often should you check your LES for errors?

- a. Never
- b. Every month
- c. Once a year
- d. Every 3 months

### b. Every month



# Thank you!